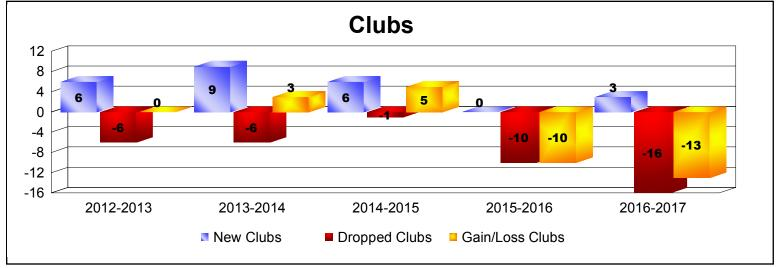
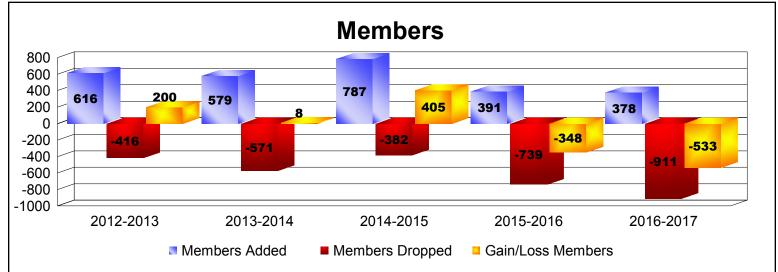
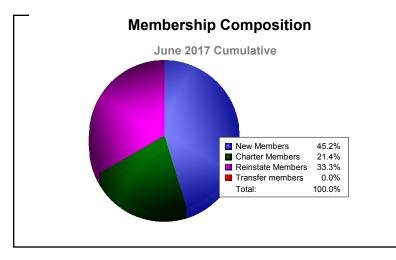
District 317 E

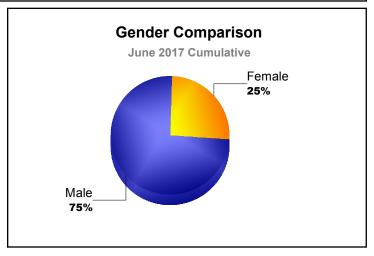
As of June 2017 Cumulative

Year	New Clubs	Dropped Clubs	Gain/ Loss Clubs	New Members	Charter Members	Reinstate Members	Transfer Members	Total Member Added	Total Members Dropped	Gain/ Loss Members
2012-2013	6	-6	0	428	138	38	12	616	-416	200
2013-2014	9	-6	3	229	257	86	7	579	-571	8
2014-2015	6	-1	5	514	183	64	26	787	-382	405
2015-2016	0	-10	-10	174	124	92	1	391	-739	-348
2016-2017	3	-16	-13	171	81	126	0	378	-911	-533
Average	5	-8	-3	303	157	81	9	550	-604	-54









MBR0065 Page 1 of 1 7/21/2017 12:51:26PM